
Something to do OSCN Programming - Issue 19

Theme Time

Go Wild!

The world has many amazing wild things to offer. These crafts are based on some of the wild things

found around the globe.



Bull Frog Catcher

Bull frogs can be found across the globe from Australia to Asia and Africa.

This fun little craft takes a cardboard tube, some string and a bottle cap and turns it into a fun little game. The aim of the game it to swing the bottle cap fly into the mouth of the hungry bull frog.

Instructions found at oscn.nz/files/bullfrogcatcher.pdf



The rain stick is an instrument that was believed to originate from South America. It makes a sound similar to rain or a snake hiss.

A cardboard tube with some rice inside makes the basis of the instrument. The outside can be decorated in any way you wish but this example reflects the sound it makes.


Instructions found at oscn.nz/files/rainstick.pdf

Knotted Birds

A strip of paper is all that is needed to make the base of these little birds. Googly eyes and a card beak are added to finish off this craft.

These are great to decorate a room, add to a card, or to simply just play with

Instructions found at oscn.nz/files/knottedbrids.pdf



String Painted Zebra



Start with a horse, add some stripes and you get a Zebra. In this craft paint soaked string is placed over the image of a horse to create a beautiful arty creation.

Instructions found at oscn.nz/files/stringzebra.pdf

Links

Check out the OSCN craft page oscn.nz/activities for more ideas

Check our pinterest page pinterest.nz/jooscn



Something to do OSCN Programming - Issue 19

Creative Stuff

Paper clips



Paper clip Bunting

Bunting can add to any party and this mini paper clip bunting is perfect for adding flair to any environment.

A chain of paper clips is used to make the length of the bunting, card or felt is cut and added to the paper clips to create the individual flags. Add some embellishments and you have a creative way to decorate.

Instructions found at oscn.nz/files/paperclipbunting.pdf



Paper clip Bookmarks

Never forget that page again with these paper clip based bookmarks. Adding a few little touches to the paper clip can make a fun way to remember your spot.


Instructions found at oscn.nz/files/paperclipbookmarks.
pdf

Paper clip Bracelets

From the simplest of origins comes the most unique jewelery and this craft is no exception to this.

Paper clips joined together makes the basis of the whole creation. Adding decorative (washi) tape to the mix and you get a beautiful piece to wear.

Instructions found at oscn.nz/files/paperclipbracelets.pdf



Paper clip Flowers



A flower made of metal? Why not we say! This craft makes for a stunning item that you can simply have to look at or to turn into a functional item like a magnet.

Adding layers of paper clips to a flat glass marble is all it takes.

Instructions found at oscn.nz/files/paperclipflowers.pdf

Find the resources

Paper clips can be purchased from many places that sell stationary however discount variety stores often also have them at a much cheaper price

